Product sheet

Miniature connector



Product Contacts: 7, Female cable connector with

cable clamp, shieldable, cable outlet 4 – 6

mm

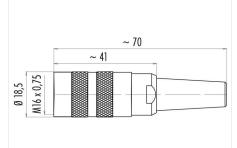
Pole

Area Article number M16 IP40 Series 581 99 2026 19 07

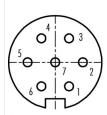
Illustration



Scale drawing

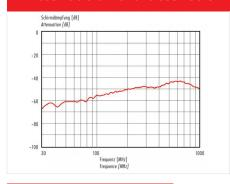


Contact Arrangement



	Х	Y
1	1,75	-3,03
2	3,50	0,00
3	1,75	3,03
4	-1,75	3,03
5	-3,50	0,00
6	-1,75	-3,03
7	0,00	0,00

Attenuation characteristic



You can find the item description on the next page.

Technical data

Common values

Connector Design Connector locking system Termination Wire gauge (mm) Wire gauge (AWG) Cable outlet Upper temperature Lower temperature Female cable connector screw Solder 0.75 mm² 20 4 - 6 mm 85 °C -40 °C

Electrical values

Rated voltage 125 V Rated impulse voltage 800 V Pollution degree Overvoltage category Material group Ш Rated current (40°C) 5 A Volume resistivity $\leq 3~m\Omega$ EMV compliance shielded Degree of protection IP40 Mechanical operation > 500 mating cycles

Material

Material of contact Contact plating Material of contact body Material of housing CuSn (Bronze) Au (Gold) PBT (UL 94 V-0) CuZn (Brass nickel-plated)

Contacts: 7, female cable connector with cable clamp, shieldable, cable outlet 4 – 6 mm, gold plated contacts

Product sheet

Pole

Miniature connector



Product Contacts: 7, Female cable connector with

cable clamp, shieldable, cable outlet 4 - 6

Area Article number

M16 IP40 Series 581 99 2026 19 07

