

JM CONNECTOR

Jumper connectors

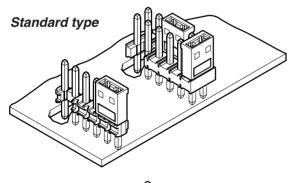
Standard type

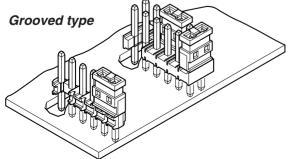


Grooved type



This is a two-circuit jumper connector suited for changing or switching circuits on printed circuit boards without using DIP switches. It is compact and light, thus can be mounted on printed circuit boards without interfering with the placement of other components. The connector is easy to use, low in cost, and has a wide range of applications in industrial and consumer products.





Features ----

Stackable

This connector is stackable in both directions.

Low profile

This connector measures 8.5mm high after mounting. The receptacle is 6.0mm high.

· High reliability

Each contact makes an electrical connection with its mating header post at two points. This redundancy ensures continuity even under adverse environmental conditions.

Through style

The receptacle allows the mating post to pass completely through and measures 6.0mm in height. It is suited for various headers having posts measuring 6.0mm or more in height.

Provides convenient test points

Provides extra test points where circuits can be checked without the disassembly of components.

Specifications -

Current rating: 3A AC, DCVoltage rating: 250V AC, DC

• Temperature range: -55°C to +125°C

(including temperature rise in applying

electrical current)

• Contact resistance: Initial value/20m Ω max.

After environmental testing/30m Ω max.

• Insulation resistance: 1,000M Ω min.

• Withstanding voltage: 800V AC/minute

• Applicable PC board thickness: 1.2 to 1.6mm

• Number of circuits: RE header 2 to 30

RF header 2 to 60 (even numbers only)

* Compliant with RoHS.

* Refer to "General Instruction and Notice when using Terminals and Connectors" at the end of this catalog.

* Contact JST for details.

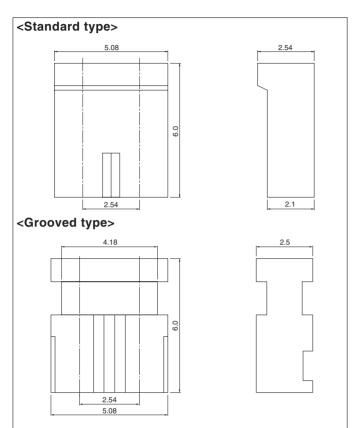
Standards -

Recognized E60389

⊕ Certified LR20812

JM CONNECTOR

Receptacle-



Type	Model No.	Finish		Q'ty / box
Standard	JM-2BK-61	Nickel-undercoated, Mating part; gold-plated 0.1micron min.	Blue	
	JM-2BL-63	Nickel-undercoated, Mating part; gold-plated 0.4micron min.		
Siailualu	JM-2R-64	Nickel-undercoated, Mating part; gold-plated 0.76micron min.		5,000
	JM-2W-96	Copper-undercoated, tin-plated (reflow treatment)	Natural	
Grooved	JM-T2W-61B	Nickel-undercoated, Mating part; gold-plated 0.1micron min.		

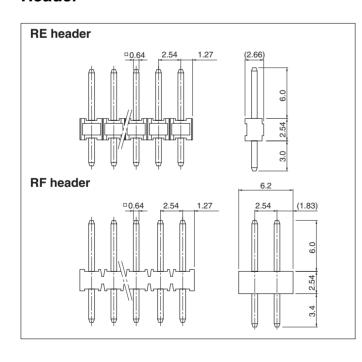
Material

Contact: Phosphor bronze Housing: PBT, UL94V-0

RoHS compliance

Note: Contact JST for special products.

Header -



Gold-plated product

Model No.		Material		Finish
IVIO	der No.	Wafer	Post	1 1111511
RE-H()2TD-1130	PBT, UL94V-0,	Dress	Nickel-undercoated,
RF-H()2TD-1130	black	Brass	gold-plated	

RoHS compliance

Tin-plated product

Model No.	Material		Finish
Wiodel 140.	Wafer	Post	1 1111511
RE-H()2TD-1190	PBT, UL94V-0,	Drees	Copper-undercoated,
RF-H()2TD-1190	black	Brass	tin-plated (reflow treatment)

RoHS compliance This product displays (LF)(SN) on a label.

- Note:

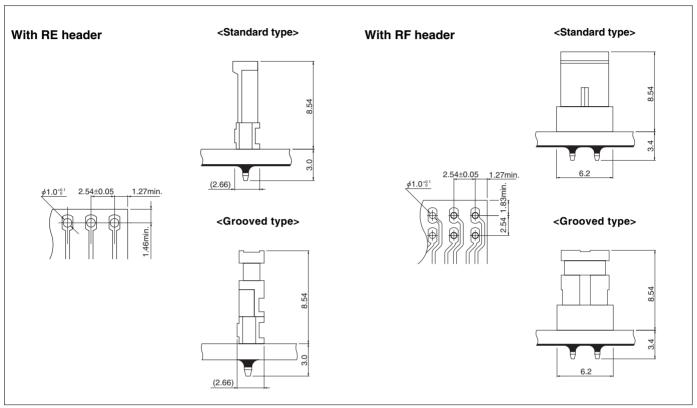
 1. A two-digit number (RE header: 02 to 30 or RF header: 02 to 60 even
- numbers only) representing the number of cicuits should be inserted in (*).

 2. Special headers and side-entry type RE and RF headers are also available.

 For details, refer to pages RE series and RF series.

JM CONNECTOR

PC board layout (viewed from soldering side) and Assembly layout -



Note: 1. Tolerances are non-cumulative: ±0.05mm for all centers.

^{2.} Hole dimensions differ according to the kind of PC board and piercing method. The dimensions above should serve as a guideline. Contact JST for details.